

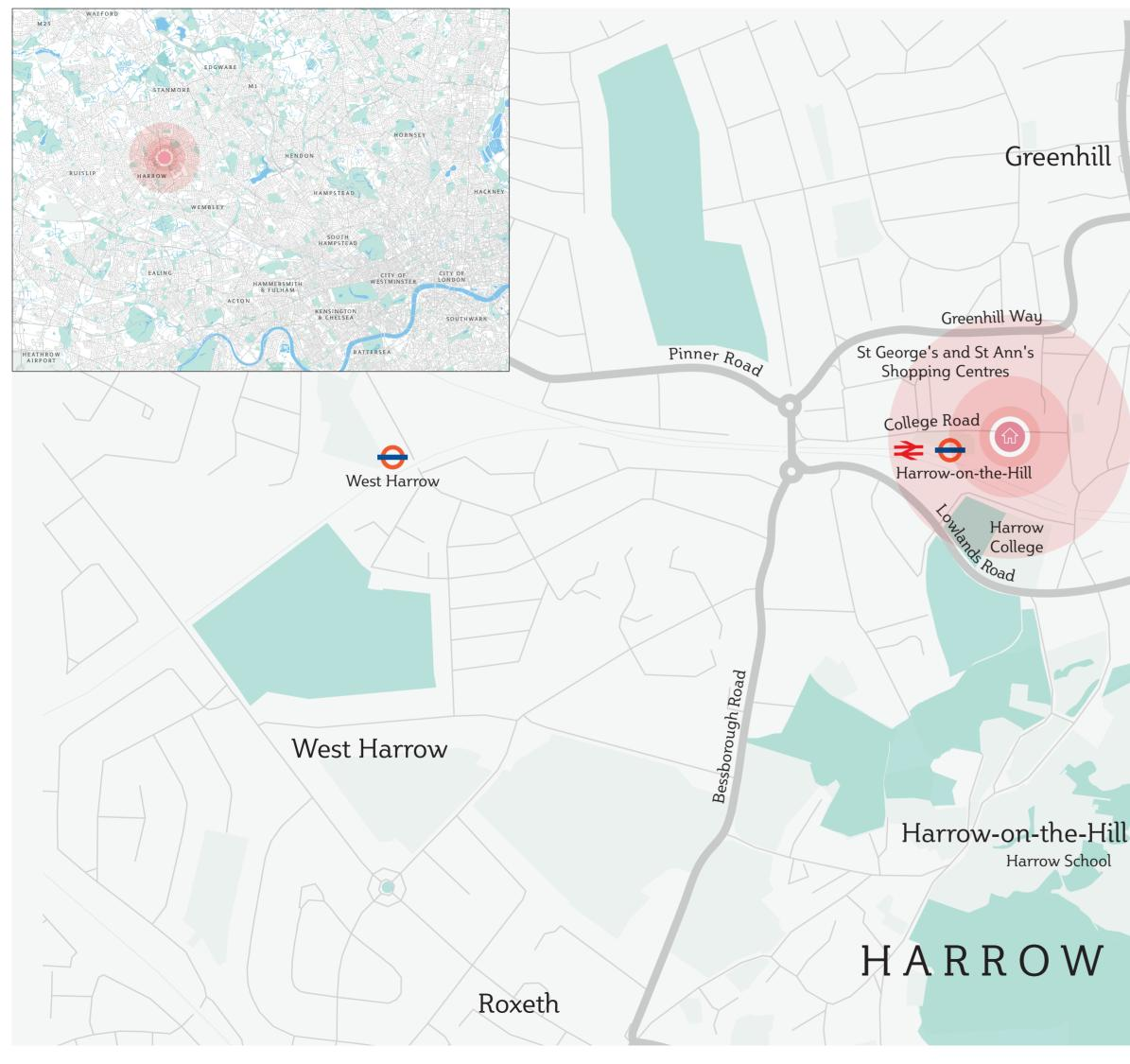
BRYANT APARTMENTS

A VIBRANT HUB CONNECTED TO THE BIG CITY



WELCOME TO HARROW'S BEATING HEART





A vibrant hub connected to the big city

University of Westminster -Harrow Campus

RADA

Square, College Road, in northwest London, the bright lights of the city are less than 30 minutes away. shops, delis and Harrow-on-the-Hill Underground and National renowned Harrow School. Rail stations are just next door, so getting to work, getting around and getting away are easy.

Sneepcoze Road

Kenton Road

Harrow is a thriving and diverse town centre and is home to one of the top ten are nearby for golfing largest shopping areas in enthusiasts.

Watford Road

From your home at Harrow London. Harrow-on-the-Hill village is a 15-minute walk away with its quaint collection of boutique restaurants, and the

> Take a walk in the area and you'll discover an abundance of parks and recreation grounds, whilst the expansive grounds of Harrow School Golf Club

> > Ð Northwick

> > > Park

Into the city centre in no time

Walking

1 minute to Harrow-on-the-Hill Tube and National Rail

2 minutes to Harrow-on-the-Hill bus station

From Harrow-on-the-Hill Tube (Metropolitan Line)

7 minutes to Wembley Park

19 minutes to Baker Street

25 minutes to Watford

27 minutes to Kings Cross St Pancras

27 minutes to Oxford Circus

29 minutes to Farringdon

31 minutes to Barbican

33 minutes to Moorgate

34 minutes to Liverpool Street

39 minutes to Canary Wharf

From Harrow-on-the-Hill National Rail

18 minutes to London Marylebone

23 minutes to Amersham

Airport (by car)

22 minutes to Heathrow (10.4 miles)

36 minutes to Luton (26 miles)

50 minutes to London City (28 miles)

58 minutes to Gatwick (50 miles)

Airport (by Tube/train)

50 minutes to Heathrow

54 minutes to London City

54 minutes to Luton

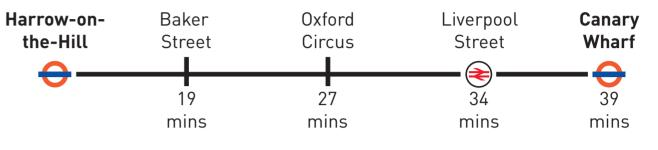
1 hour 10 minutes to Gatwick

Travel times are approximate. Sources: tfl.gov.uk and maps.google.com





Harrow Square is just minutes from both Harrowon-the-Hill Underground and National Rail stations, together served by the Metropolitan line and Chiltern Railways, providing services into central London in under 30 minutes. Harrow Bus Station is situated approximately 100 metres away from Harrow Square, with both day and night busses going into central London and further afield. For international travel, Heathrow Airport is less than 30 minutes away by car.








A whole new perspective in Harrow

The apartments at Harrow Square have been thoughtfully designed to maximise the picturesque views of Greater London and the surrounding areas. The communal rooftop terraces offer residents amazing views over Greater London and a space to unwind and socialise. Most apartments have their own balcony, providing a private space in which to relax.

Underground car parking will be available for selected homes, with a number of electric car charging points. In addition, over 500 cycle spaces will be available for residents and Harrow is soon to benefit from a car club scheme, providing a variety of ways to get around.

Harrow Square has been designed with sustainability in mind. Initiatives throughout the development will contribute towards reducing both CO₂ emissions and day-to-day living costs. Solar panels on the tallest buildings will generate cleaner energy for the communal areas, while a centralised Combined Heat and Power facility will provide residents with an efficient supply of electricity and heat. All homes have also been designed in accordance with Lifetime Homes guidelines, ensuring ease of use and adaptability for all stages of life.



Airy interiors finished to perfection

Whether you choose a studio or one, two or three-bedroom apartment, you'll enjoy a home filled with light and style. Open-plan living areas feature floor-to-ceiling glazing allowing natural light to flood in, while kitchens are equipped with a full range of modern appliances, making cooking and entertaining a pleasure. Contemporary bathrooms and en suites, complete with stylish fittings in white and chrome, are finished with attractive ceramic floor tiling.

Most homes also have their own private balcony or terrace, providing an outdoor extension of your living space. The exterior of the building has been cleverly designed to not only reduce sun glare but also enhance your sense of privacy.







A first-class education

Harrow's reputation for outstanding education precedes it. There are over 50 nurseries and primary schools and in excess of 20 secondary schools within Harrow.

The area is renowned for its top-class private boarding school, Harrow School. Set within 300 acres, Harrow School is known for attracting student experience with a pupils from all over the world and old Harrovians include Winston Churchill and King Hussein of Jordan.

Other secondary schools also in the area include Harrow High School, Whitmore High School and Hatch End High School.

For artistic students, the University of Westminster's campus for Media, Arts and Design is located less than 15 minutes' walk away from Harrow Square, and offers courses from Foundation to Postgraduate level.

Harrow is also home to Harrow College, which offers a high-quality wide range of courses for both sixth-form and adult learners.

Known to be a world-class city to study in, London holds some of the top 10 university institutions in the world. In fact, over 400,000 students live, study and play here.

Nearby schools and colleges include:

6 minutes' walk Harrow College, Lowlands Road, Harrow

15 minutes' walk

The University of Westminster, Watford Road, Harrow

17 minutes' walk Harrow School, High St, Harrow-on-the-Hill

By Tube and Train - Harrow-on-the-Hill station

30 minutes to Royal Academy of Music

33 minutes to University College London

38 minutes to Birkbeck College

40 minutes to University of the Arts London, King's Cross

41 minutes to Kings College

43 minutes to The London School of Economics and Political Science

Travel times are approximate. Sources: tfl.gov.uk and maps.google.com



Fabulous cuisine on your doorstep

Harrow is home to a wealth the best cupcakes around; of outstanding restaurants or why not stop and view serving a diverse choice of menus for just about all palates. Experience fine dining at Incanto, or for something a little less formal, try the popular Mr Cooper's Thai Café. Harrow is also home to the exquisite Doll's House on the Hill tearoom as well as Miriam's Munchies for

the work from local artists on show at Battels Arts Café?

Harrow's array of traditional English pubs, like The Castle Pub, will also leave you spoilt for choice when looking for a place to eat, drink and unwind.





Popular places to explore

to weekend and evening activities. Both St George's For a spot of culture, the and St Ann's shopping centres are just minutes around 80 high-street stores between them, as hairdressers and a 12-screen Vue Cinema.

Living in Harrow you have
plenty to keep youFoodies will love Harrow-on-
the-Hill market – the perfecthosts fantastic events
throughout the year entertained when it comes place to stock up on fresh including music, theatre, produce and deli foods. beautiful Grade II-listed Bentley Priory Museum is a With its vast range of from Harrow Square, with fascinating day out. During leisure clubs, centres and the Battle of Britain, it was open space, there's plenty used as Headquarters for to keep sports enthusiasts well as restaurants, cafés, Fighter Command. And just entertained. For golf lovers, down the road in Hatch End, Harrow Arts Centre

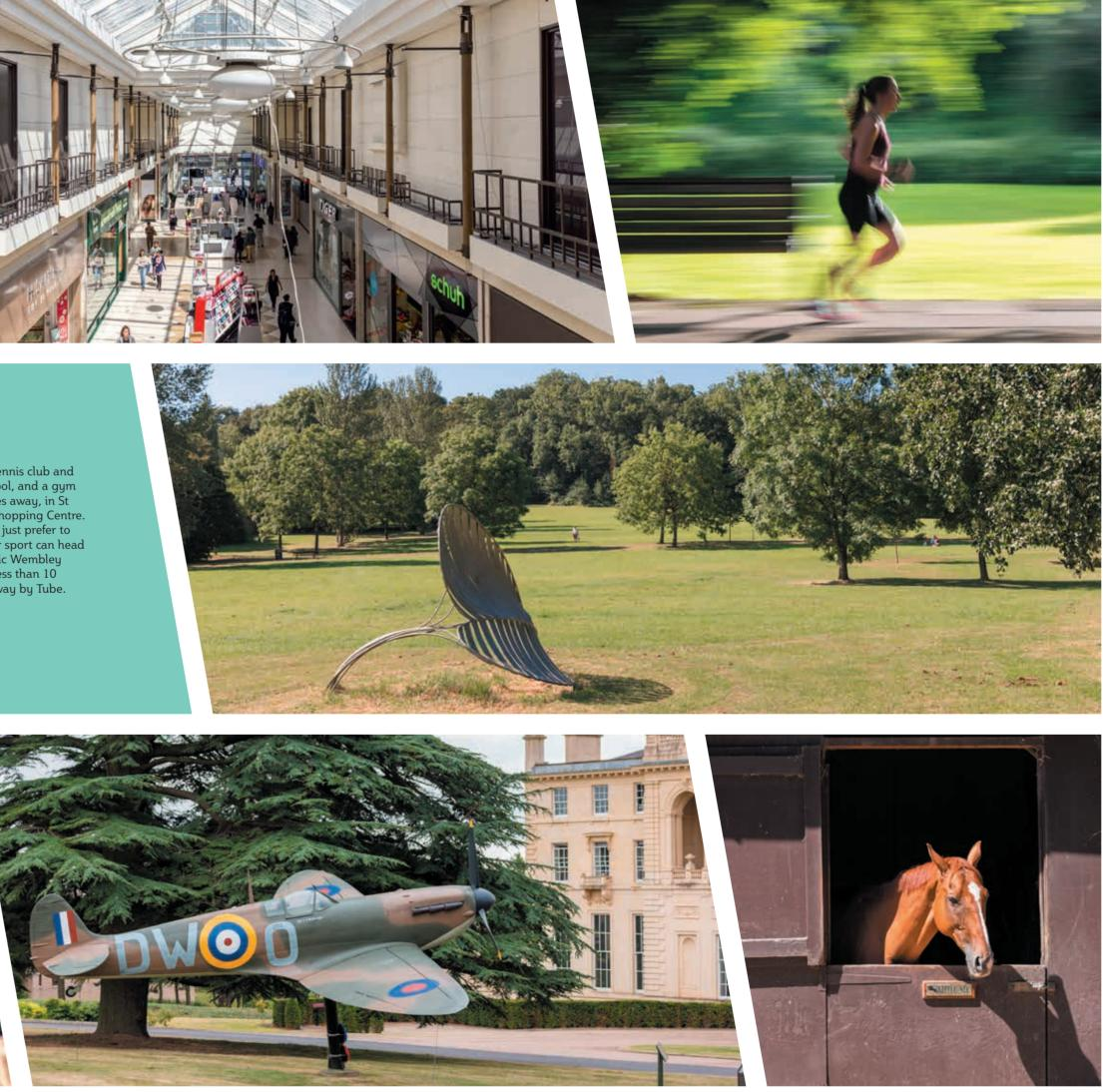
comedy, dance, film and much more.

Harrow Hill Golf Course is nearby. Harrow also has an

excellent tennis club and riding school, and a gym just minutes away, in St George's Shopping Centre. Those who just prefer to watch their sport can head to the iconic Wembley Stadium, less than 10 minutes away by Tube.










Bringing everything you need to your doorstep

A key part of the Harrow Square master plan, Alexander Square is a brand new focal point for the town centre. Once complete, it will views of the beautiful be able to play host to events 900-year-old St. Mary's such as weekend markets and outdoor cinema screenings while a water feature will enhance the enjoyment of the square for all ages. A number of retailers will also join the area around it, adding to the gardens too, a lush oasis vibrancy of this new destination for Harrow residents, old and new.


Residents of Harrow Square will also benefit from facilities including a 12-hour mature trees as well as a concierge service, cafés,

restaurants and a vast new public library. The library will be designed to maximise the panoramic spire. So, you will attain a sense of serenity as you peruse the collection of , books on offer.

You will be able to take a wander around the library within the library pavilion building. This garden space will be populated with a mixture of birch trees, ferns and shrubs that will be integrated with existing play space for children.







Site plan

Located just across the road The Bryant Apartments from one of the biggest are the second phase of shopping areas in London homes to be released and just minutes' walk from and comprise a collection Harrow-on-the-Hill station, of 127 one, two and your day-to-day needs.



Harrow Square caters for all three-bedroom apartments.

- 1 Harrow-on-the-Hill station
- 2 Library pavilion
- 3 Library
- 4 Concierge
- 5 St Ann's Shopping Centre
- *1st floor private terraces

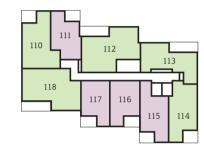
Bryant Apartments Floor plates



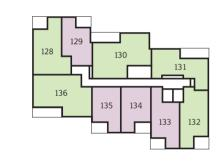
Level 11



Level 3



Level 5



Level 6

Level 8

Level 2

Level 4

	13	39	14	40 1 -11
145	144	143	142	
l				

Level 17

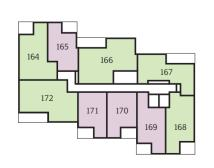
Level 19

216
217

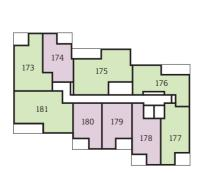
220	
221	

Level 7	146		18		1
		12	10		
		153	152	151	150

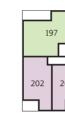
Level 9

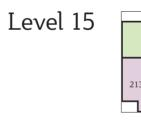


Level 10

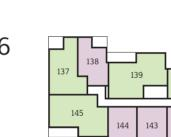








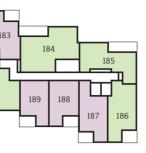




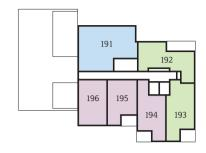
163

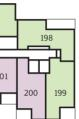
109

127



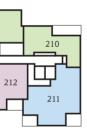












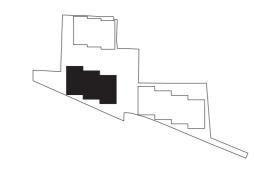


214
Ľ
215





	218	3
Ft	Π	
	219)
h		







PLOT 96 (1), 105 (2), 129 (5), 138 (6), 165 (9), 174 (10), 183 (11)

Living/Dining/Kitchen 26'3" x 9'10" (8010 x 3015mm)

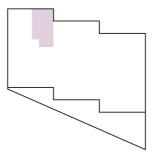
Bedroom 16'5" × 11'0" (5010 × 3375mm)

Bathroom 7'2" x 6'6" (2200 x 2000mm)

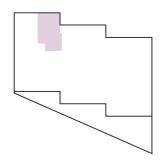
TOTAL AREA 567.2 sq ft (52.7 sq m)

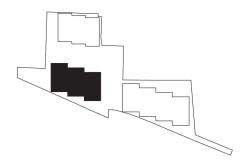
Balcony 9'6" x 5'8" (2910 x 1750mm)

All windows will be inward opening. Cylinders in utility cupboard will not be present.



N







PLOT 111 (3), 120 (4), 147 (7), 156 (8)

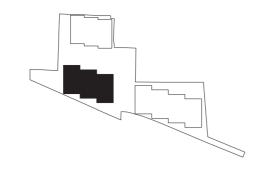
Living/Dining/Kitchen 26'3" x 9'10" (8010 x 3015mm)

Bedroom 16′5″ × 11′0″ (5010 × 3375mm)

Bathroom 7'2" x 6'6" (2200 x 2000mm)

TOTAL AREA 569.4 sq ft (52.9 sq m)

Balcony 9'6" x 5'8" (2910 x 1750mm)







PLOT 115 (3), 124 (4), 151 (7), 160 (8), 187 (11), 194 (12)

Living/Dining/Kitchen 23'7" x 9'10" (7195 x 3015mm)

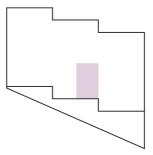
Bedroom 17'4" × 9'0" (5300 × 2750mm)

Bathroom 7'2" x 6'6" (2200 x 2000mm)

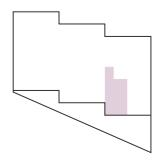
TOTAL AREA 620.0 sq ft (57.6 sq m)

Balcony 9'6" x 5'8" (2910 x 1750mm)

All windows will be inward opening. Cylinders in utility cupboard will not be present.



N







PLOT 116 (3), 143 (6), 152 (7), 179 (10), 188 (11), 207 (14)

Living/Dining/Kitchen 30'11" x 10'10" (9440 x 3325mm)

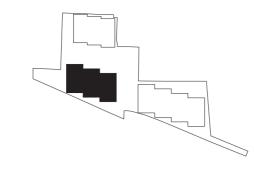
Bedroom

14'0" x 9'2" (4290 x 2800mm)

Bathroom 7'2" x 6'7" (2200 x 2015mm)

TOTAL AREA 558.6 sq ft (51.9 sq m)

Balcony 10'5" x 5'8" (3200 x 1750mm)







PLOT 117 (3), 144 (6), 153 (7), 180 (10), 189 (11)

Living/Dining/Kitchen 24'8" x 10'3" (7535 x 3135mm)

Bedroom 14'2" x 9'0" (4340 x 2750mm)

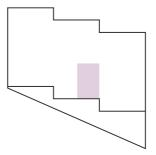
Bathroom

7'2" x 6'6" (2200 x 2000mm)

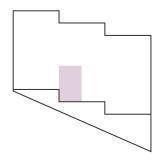
TOTAL AREA 538.1 sq ft (50.0 sq m)

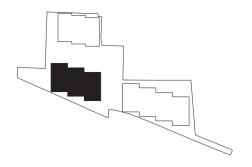
Balcony 10'6" x 5'8" (3210 x 1750mm)

All windows will be inward opening. Cylinders in utility cupboard will not be present.



N







PLOT 125 (4), 134 (5), 161 (8), 170 (9), 195 (12), 201 (13)

Living/Dining/Kitchen 30'11" x 10'10" (9440 x 3325mm)

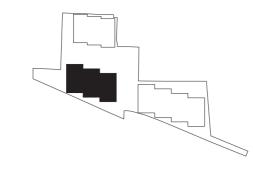
Bedroom

14'0" x 9'2" (4290 x 2800mm)

Bathroom 7'2" x 6'6" (2200 x 2000mm)

TOTAL AREA 558.6 sq ft (51.9 sq m)

Balcony 10'5" x 5'8" (3200 x 1750mm)







PLOT 126 (4), 135 (5), 162 (8), 171 (9)

Living/Dining/Kitchen 24'8" x 10'3" (7535 x 3135mm)

Bedroom 14'2" x 9'0" (4340 x 2750mm)

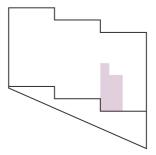
Bathroom

7'2" x 6'6" (2200 x 2000mm)

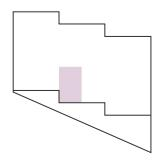
TOTAL AREA 538.1 sq ft (50.0 sq m)

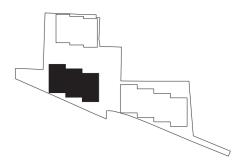
Balcony 10'6" x 5'8" (3210 x 1750mm)

All windows will be inward opening. Cylinders in utility cupboard will not be present.



N







PLOT 133 (5), 142 (6), 169 (9), 178 (10), 200 (13), 206 (14)

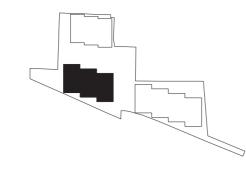
Living/Dining/Kitchen 23'7" x 9'10" (7195 x 3015mm)

Bedroom 17'4" x 9'0" (5300 x 2750mm)

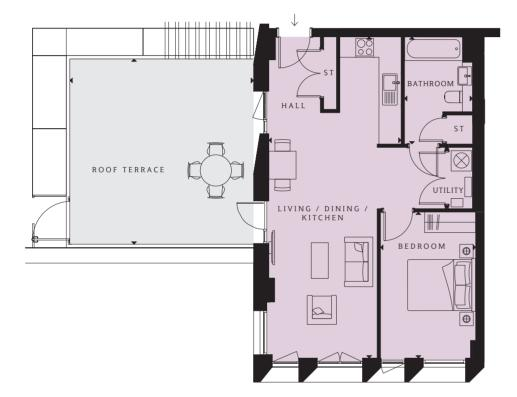
Bathroom 7'2" x 6'6" (2200 x 2000mm)

TOTAL AREA 620.0 sq ft (57.6 sq m)

Balcony 9'6" x 5'8" (2910 x 1750mm)







Living /Dinig

PLOT 196 (12)

Living/Dining/Kitchen 30'11" x 12'8" (9440 x 3885mm)

Bedroom 14'0" x 9'2" (4290 x 2795mm)

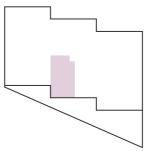
Bathroom

10'4" x 6'6" (3150 x 2000mm)

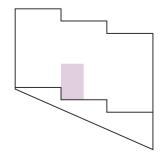
TOTAL AREA 606.0 sq ft (56.3 sq m)

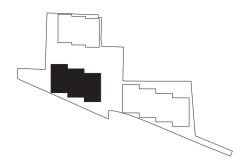
Roof Terrace 17'10" x 17'8" (5445 x 5400mm)

All windows will be inward opening. Cylinders in utility cupboard will not be present.



N







PLOT 202 (13)

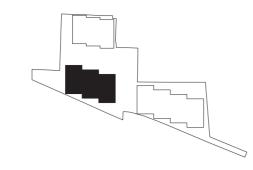
Living/Dining/Kitchen 23'11" x 12'8" (7300 x 3885mm)

Bedroom 15'0" × 9'0" (4590 × 2750mm)

Bathroom 7'2" x 6'6" (2200 x 2000mm)

TOTAL AREA 637.2 sq ft (59.2 sq m)

Winter Garden 10'2" x 5'8" (3100 x 1750mm)







PLOT 208 (14), 213 (15)

Living/Dining/Kitchen 23'11" x 12'8" (7300 x 3885mm)

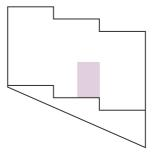
Bedroom 15'0" x 9'0" (4590 x 2750mm)

Bathroom 7'2" x 6'6" (2200 x 2000mm)

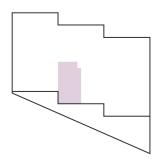
TOTAL AREA 638.2 sq ft (59.3 sq m)

Balcony 10'5" x 5'8" (3200 x 1750mm)

All windows will be inward opening. Cylinders in utility cupboard will not be present.



N







PLOT 212 (15)

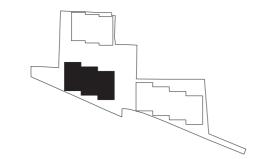
Living/Dining/Kitchen 24'10" x 13'11" (7590 x 4250mm)

Bedroom 18'6" x 9'7" (5640 x 2925mm)

Bathroom 7'2" x 6'6" (2200 x 2000mm)

TOTAL AREA 637.2 sq ft (59.2 sq m)

Balcony 10'5" x 5'8" (3200 x 1750mm)







PLOT 216 (17), 218 (18), 220 (19)


Living/Dining/Kitchen 19'0" x 16'10" (5810 x 5140mm)

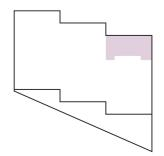
Bedroom 15'2" x 9'0" (4640 x 2750mm)

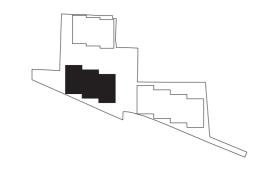
Bathroom 7'2" x 6'6" (2200 x 2000mm)

TOTAL AREA 594.1 sq ft (55.2 sq m)

Balcony 19'5" x 5'1" (5935 x 1550mm)

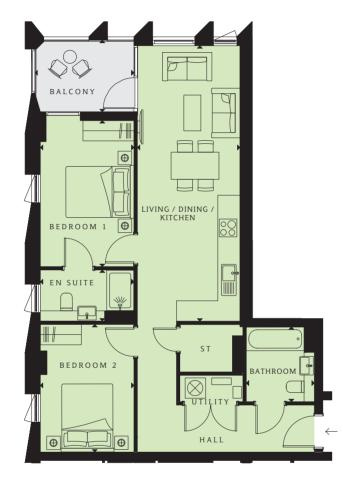






N





PLOT 95 (1), 104 (2), 128 (5), 137 (6), 164 (9), 173 (10), 182 (11)

Living/Dining/Kitchen 26'6" x 9'10" (8095 x 3015mm)

Bedroom 1 14'0" x 9'0" (4290 x 2750mm)

En suite 9'0" x 4'11" (2750 x 1500mm)

Bedroom 2 12'3" x 9'0" (3750 x 2750mm)

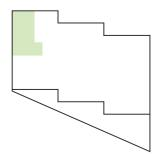
Bathroom 7'2" x 6'6" (2200 x 2000mm)

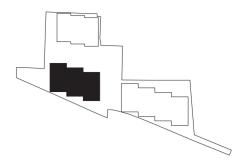
TOTAL AREA 767.4 sq ft (71.3 sq m)

Balcony 9'6" x 6'10" (2910 x 2100mm)

All windows will be inward opening. Cylinders in utility cupboard will not be present.







PLOT 97 (1), 106 (2), 112 (3), 139 (6), 148 (7), 175 (10), 184 (11)

Living/Dining/Kitchen 21'9" x 21'3" (6645 x 6490mm)

Bedroom 1 17'10" x 10'0" (5450 x 3070mm)

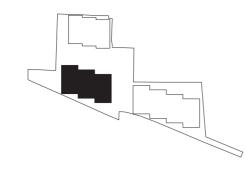
En suite 10'0" x 8'2" (3070 x 2500mm)

Bedroom 2 11'5" x 9'1" (3480 x 2790mm)

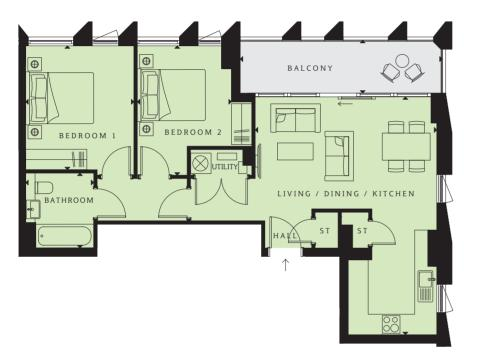
Bathroom 7'2" x 6'6" (2200 x 2000mm)

TOTAL AREA 974.1 sq ft (90.5 sq m)

Balcony 20'5" x 5'1" (6225 x 1550mm)







PLOT 98 (1), 107 (2), 131 (5), 140 (6), 167 (9), 176 (10), 198 (13), 204 (14)

Living/Dining/Kitchen 22'11" x 17'6" (6985 x 5335mm)

Bedroom 1 11'11" x 10'5" (3640 x 3180mm)

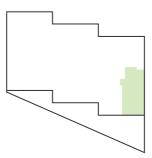
Bedroom 2 12'5" x 9'0" (3800 x 2765mm)

Bathroom 7'2" x 6'6" (2200 x 2000mm)

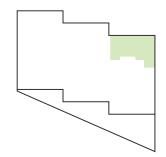
TOTAL AREA 685.6 sq ft (63.7 sq m)

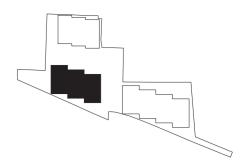
Balcony 19'5" x 5'1" (5935 x 1550mm)

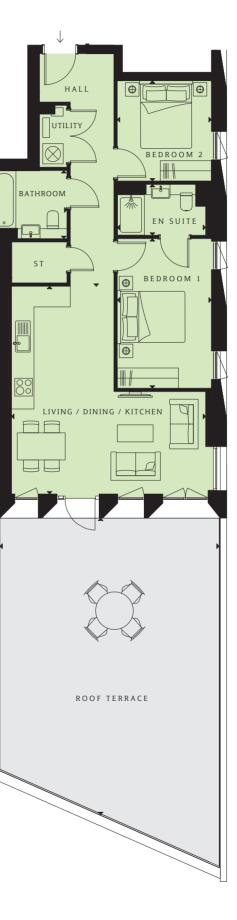
All windows will be inward opening. Cylinders in utility cupboard will not be present.



N







PLOT 99 (1)

Living/Dining/Kitchen 20'0" x 18'8" (6100 x 5705mm)

Bedroom 1 14'5" x 9'0" (4395 x 2765mm)

En suite 8'6" x 4'11" (2595 x 1500mm)

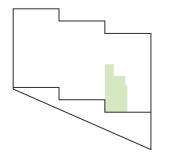
Bedroom 2 9'7" x 9'0" (2945 x 2765mm)

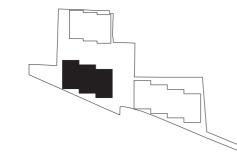
Bathroom 7'2" x 6'6" (2200 x 2000mm)

TOTAL AREA 762.0 sq ft (70.8 sq m)

Roof Terrace 28'7" x 21'1" (8715 x 6445mm)

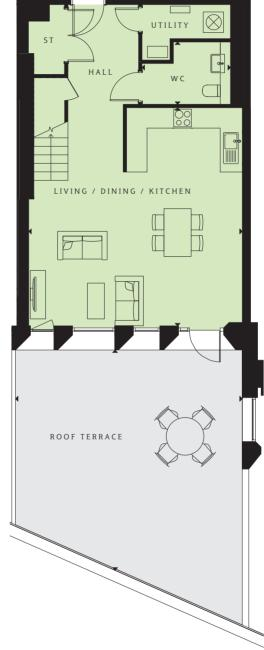








Level 1



PLOT 100 (1 & 2)

Living/Dining/Kitchen 23'3" x 19'10" (7090 x 6065mm)

Bedroom 1 18'4" x 9'10" (5590 x 3015mm)

9′0″ x 5′5″ (2750 x 1675mm)

Bedroom 2 12'3" x 9'0" (3735 x 2750mm)

7'2" x 6'6" (2200 x 2000mm)

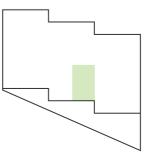
wc

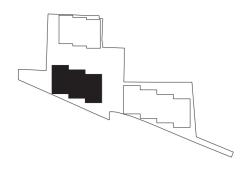
7′6″ x 5′10″ (2305 x 1800mm) TOTAL AREA 1133.4 sq ft (105.3 sq m)

Winter Garden 9'2" x 5'7" (2810 x 1720mm)

Roof Terrace 19'9" x 19'9" (6040 x 6035mm)

All windows will be inward opening. Cylinders in utility cupboard will not be present.







PLOT 101 (1 & 2)

Living/Dining/Kitchen 21'0" x 20'7" (6410 x 6275mm)

Bedroom 1 12'1" x 11'0" (3690 x 3360mm)

En suite 8′4″ x 4′11″ (2550 x 1500mm)

Bedroom 2 14'8" x 9'2" (4490 x 2815mm)

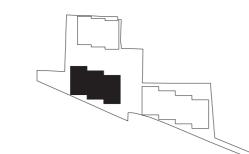
Bathroom 7'2" x 6'6" (2200 x 2000mm)

wc 8'6" x 6'0" (2600 x 1830mm)

TOTAL AREA 1109.7 sq ft (103.1 sq m)

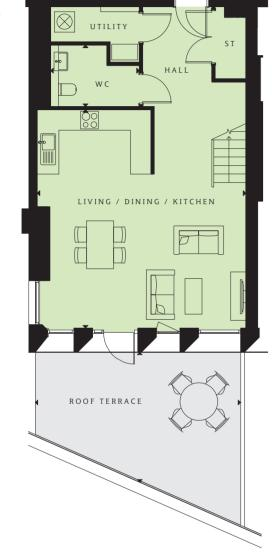
Balcony 10'5" x 5'8" (3200 x 1750mm)

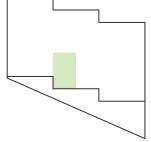
Roof Terrace 21'10" x 21'2" (6665 x 6465mm)





Level 1





\\ BARRATT LONDON \\ HARROW SQUARE \\



PLOT 102 (1 & 2)

Living/Dining/Kitchen 21'0" x 20'1" (6410 6125mm)

Bedroom 1 12'9" x 11'1" (3890 x 3400mm)

En suite 8'6" x 4'11" (2600 x 1500mm)

Bedroom 2 14'8" x 8'11" (4490 x 2725mm)

Bathroom 7'2" x 6'6" (2200 x 2000mm)

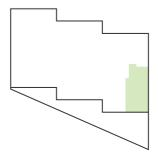
WC 8'6" x 5'10" (2600 x 1800mm)

TOTAL AREA 1067.7 sq ft (99.2 sq m)

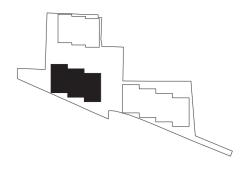
Balcony 10'4" x 5'8" (3170 x 1750mm)

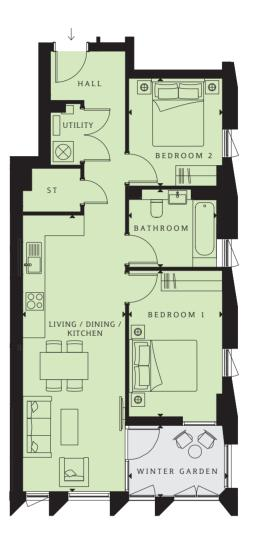
Roof Terrace 19'9" x 12'6" (6035 x 3815mm)

All windows will be inward opening. Cylinders in utility cupboard will not be present.



N





PLOT 108 (2)

Living/Dining/Kitchen 26'7" x 9'10" (8120 x 3015mm)


Bedroom 1 14'1" x 9'0" (4295 x 2750mm)

Bedroom 2 10'4" x 9'0" (3160 x 2750mm)

Bathroom 8'5" x 7'5" (2580 x 2285mm)

TOTAL AREA 682.4 sq ft (63.4 sq m)

Winter Garden 9'6" x 6'10" (2910 x 2100mm)







PLOT 109 (2)

Living/Dining/Kitchen 28'6" x 19'11" (8690 x 6075mm)

Bedroom 1 15'10" x 9'7" (4845 x 2925mm)

En suite 8'9" x 6'10" (2675 x 2095mm)

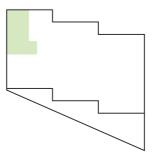
Bedroom 2 11'7" x 10'11" (3540 x 3350mm)

Bathroom 7'2" x 6'6" (2200 x 2000mm)

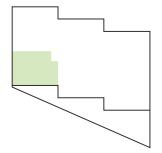
TOTAL AREA 974.1 sq ft (90.5 sq m)

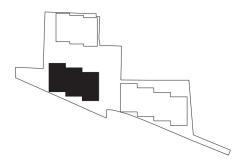
Winter Garden 20'2" x 4'11" (6160 x 1500mm)

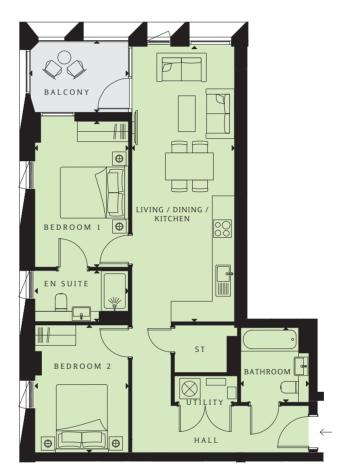
All windows will be inward opening. Cylinders in utility cupboard will not be present.



N







PLOT 110 (3), 119 (4), 146 (7), 155 (8)

Living/Dining/Kitchen 26'6" x 9'10" (8095 x 3015mm)

Bedroom 1 14'0" x 9'0" (4290 x 2750mm)

En suite 9'0" x 4'11" (2750 x 1500mm)

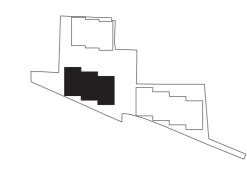
Bedroom 2 12′3″ x 9′0″ (3750 x 2750mm)

Bathroom 7'2" x 6'6" (2200 x 2000mm)

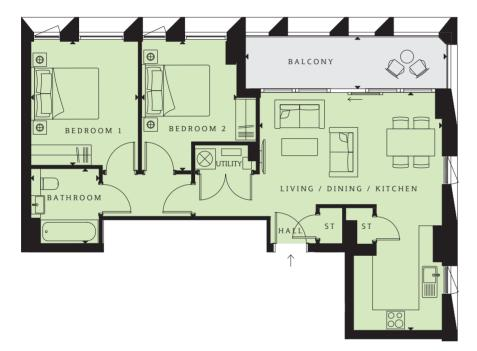
TOTAL AREA 767.4 sq ft (71.3 sq m)

Balcony 9'6" x 6'10" (2910 x 2100mm)









PLOT 113 (3), 122 (4), 149 (7), 158 (8), 185 (11), 192 (12)

Living/Dining/Kitchen 22'11" x 17'6" (6985 x 5335mm)

Bedroom 1 11'11" x 10'5" (3640 x 3180mm)

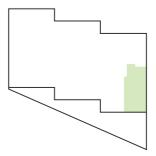
Bedroom 2 12'5" x 9'0" (3800 x 2765mm)

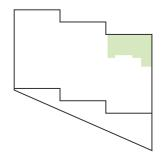
Bathroom 7'2" x 6'6" (2200 x 2000mm)


TOTAL AREA 685.6 sq ft (63.7 sq m)

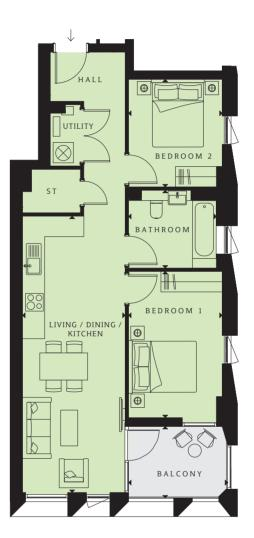
Balcony 19'6" x 5'0" (5950 x 1530mm)

All windows will be inward opening. Cylinders in utility cupboard will not be present.









PLOT 114 (3), 123 (4), 150 (7), 159 (8), 186 (11), 193 (12)

Living/Dining/Kitchen 26'7" x 9'10" (8120 x 3015mm)

Bedroom 1 14'1" x 9'0" (4295 x 2750mm)

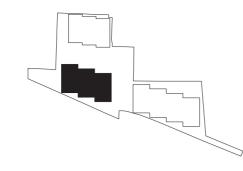
Bedroom 2 10'4" × 9'0" (3160 × 2750mm)

Bathroom 8'5" x 7'5" (2580 x 2285mm)

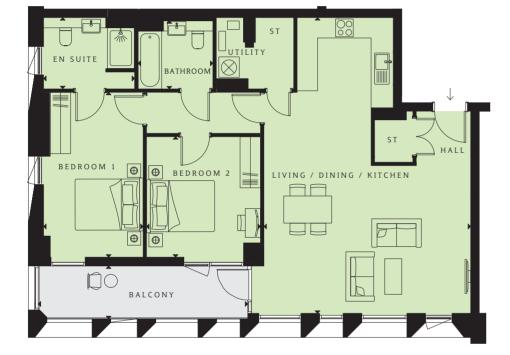
TOTAL AREA 682.4 sq ft (63.4 sq m)

Balcony 9'6" x 6'10" (2910 x 2100mm)

N







PLOT 118 (3), 127 (4), 154 (7), 163 (8)

Living/Dining/Kitchen 28'6" × 19'11" (8690 × 6075mm)

Bedroom 1 15'10" x 9'7" (4845 x 2925mm)

En suite 8'9" x 6'10" (2675 x 2095mm)

Bedroom 2 11'7" x 10'11" (3540 x 3350mm)

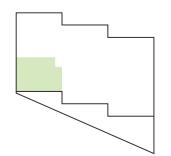
Bathroom 7'2" x 6'6" (2200 x 2000mm)

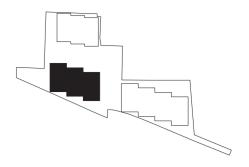
TOTAL AREA 975.2 sq ft (90.6 sq m)

Balcony 20'2" x 5'1" (6160 x 1550mm)

All windows will be inward opening. Cylinders in utility cupboard will not be present.







PLOT 121 (4), 130 (5), 157 (8), 166 (9)

Living/Dining/Kitchen 21'9" x 21'3" (6645 x 6490mm)

Bedroom 1 17'10" x 10'0" (5450 x 3070mm)

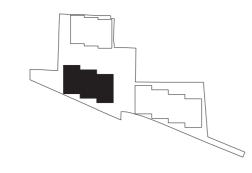
En suite 10'0" x 8'2" (3070 x 2500mm)

Bedroom 2 11′5″ x 9′1″ (3480 x 2790mm)

Bathroom 7'2" x 6'6" (2200 x 2000mm)

TOTAL AREA 975.2 sq ft (90.6 sq m)

Balcony 20'5" x 5'1" (6225 x 1550mm)









PLOT 132 (5), 141 (6), 168 (9), 177 (10), 199 (13), 205 (14)

Living/Dining/Kitchen 26'7" x 9'10" (8120 x 3015mm)

Bedroom 1 14'1" x 9'0" (4295 x 2750mm)

Bedroom 2

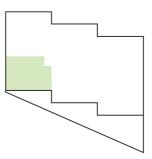
10'4" x 9'0" (3160 x 2750mm) Bathroom

8'5" x 7'5" (2580 x 2285mm)

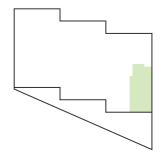
TOTAL AREA 682.4 sq ft (63.4 sq m)

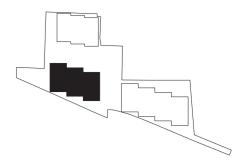
Balcony 9'6" x 6'10" (2910 x 2100mm)

All windows will be inward opening. Cylinders in utility cupboard will not be present.



N







PLOT 136 (5), 145 (6), 172 (9), 181 (10), 190 (11)

Living/Dining/Kitchen 28'6" x 19'11" (8690 x 6075mm)

Bedroom 1 15'10" x 9'7" (4845 x 2925mm)

En suite 8'9" x 6'10" (2675 x 2095mm)

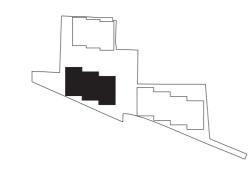
Bedroom 2 11'7" x 10'11" (3540 x 3350mm)

Bathroom 7'2" x 6'6" (2200 x 2000mm)

TOTAL AREA 974.1 sq ft (90.5 sq m)

Balcony 20'2" x 5'1" (6160 x 1550mm)

N









Living/Dining/Kitchen 26'0" x 17'6" (7950 x 5340mm)

Bedroom 1 21'3" x 10'5" (6490 x 3200mm)

En suite 7'10" x 7'10" (2395 x 2390mm)

Bedroom 2

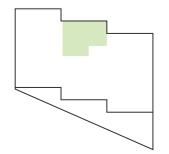
13'8" x 11'0" (4190 x 3365mm) Bathroom 8'7" x 7'2" (2625 x 2200mm)


TOTAL AREA 979.5 sq ft (91.0 sq m)

Winter Garden 19'5" x 5'1" (5935 x 1550mm)

All windows will be inward opening. Cylinders in utility cupboard will not be present.







PLOT 203 (14)

Living/Dining/Kitchen 26'0" x 17'6" (7950 x 5340mm)

Bedroom 1 21'3" x 10'5" (6490 x 3200mm)

En suite

7'10" x 7'10" (2395 x 2390mm)

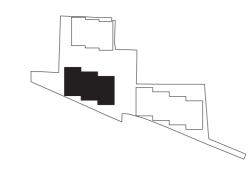
Bedroom 2 13'8" x 11'0" (4190 x 3365mm)

Bathroom 8'7" x 7'2" (2625 x 2200mm)

TOTAL AREA 978.4 sq ft (90.9 sq m)

Balcony 19'5" x 5'1" (5935 x 1550mm)

N







PLOT 209 (15)

Living/Dining/Kitchen 26'0" x 17'6" (7950 x 5340mm)

Bedroom 1 21'3" x 10'5" (6490 x 3200mm)

En suite 7'10" x 7'10" (2395 x 2390mm)

Bedroom 2 13'8" x 11'0" (4190 x 3365mm)

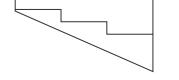
Bathroom 8'7" x 7'2" (2625 x 2200mm)

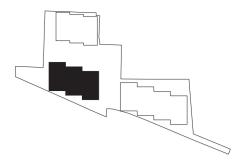
TOTAL AREA 979.5 sq ft (91.0 sq m)

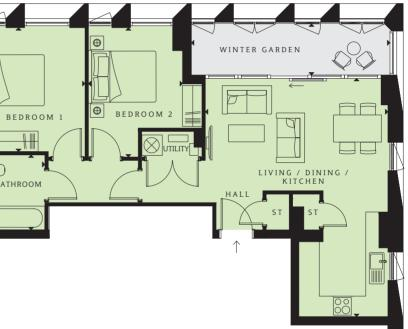
Balcony 19'5" x 5'1" (5935 x 1550mm)

All windows will be inward opening. Cylinders in utility cupboard will not be present.









PLOT 210 (15)

Living/Dining/Kitchen 22'11" x 17'6" (6985 x 5335mm)

Bedroom 1 11'11" x 10'5" (3640 x 3180mm)

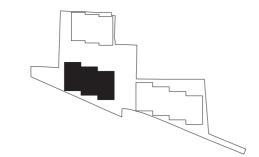
Bedroom 2 12'5" x 9'0" (3800 x 2765mm)

Bathroom 7'2" x 6'6" (2200 x 2000mm)

TOTAL AREA 685.6 sq ft (63.7 sq m)

Winter Garden 19'1" x 4'11" (5835 x 1500mm)

N



ROOF TERRACE ROOF TERRACE LIVING / DINING / KITCHEN HALL ST UTILITY BATHROOM

PLOT 214 (16)

Living/Dining/Kitchen 18'11" x 16'10" (5775 x 5140mm)


Bedroom 1 13'9" x 9'6" (4200 x 2915mm)

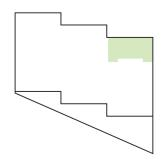
Bedroom 2 10'6" x 9'3" (3205 x 2840mm)

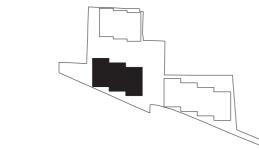
Bathroom 7'5" x 6'6" (2285 x 1990mm)

TOTAL AREA 699.6 sq ft (65.0 sq m)

Roof Terrace 22'8" x 17'8" (6931 x 5400mm)

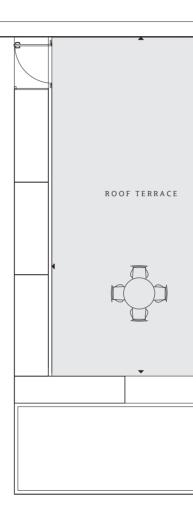












N

PLOT 103 (1)

Living/Dining/Kitchen 28'6" x 17'9" (8690 x 5435mm)

Bedroom 1 12'11" x 12'1" (3950 x 3700mm)

En suite 8'2" x 4'11" (2500 x 1500mm)

Bedroom 2 16'2" x 9'8" (4940 x 2960mm)

Bedroom 3

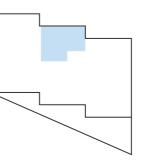
11'0" x 9'8" (3360 x 2960mm) Bathroom

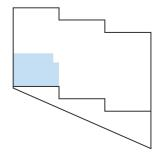
7'2" x 6'6" (2200 x 2000mm)

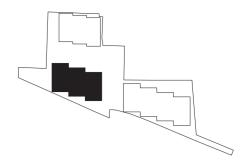
TOTAL AREA 1080.6 sq ft (100.4 sq m)

Roof Terrace 20'5" x 9'5" (6225 x 2885mm)

All windows will be inward opening. Cylinders in utility cupboard will not be present.









PLOT 191 (12)

Living/Dining/Kitchen 30'11" x 9'11" (9440 x 3025mm)

Bedroom 1 21'3" x 9'6" (6490 x 2920mm)

En suite 8'2" x 4'10" (2500 x 1490mm)

Bedroom 2 13'4" x 9'6" (4080 x 2920mm)

Bedroom 3 13'4" x 9'0" (4080 x 2755mm)

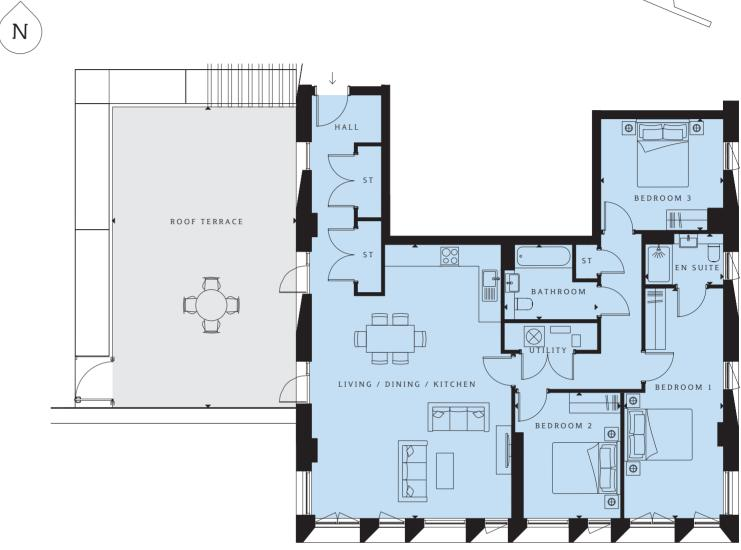
Bathroom 7'2" x 6'6" (2200 x 2000mm)

TOTAL AREA 1082.8 sq ft (100.6 sq m)

Roof Terrace 32'4" x 17'8" (9865 x 5400mm)

N





PLOT 211 (15)

Living/Dining/Kitchen 26'4" x 20'1" (8045 x 6125mm)

Bedroom 1 15′5″ x 9′8″ (4705 x 2950mm)

En suite 9'0" x 6'3" (2765 x 1910mm)

Bedroom 2 13'2" x 9'3" (4035 x 2825mm)

Bedroom 3 10'2" x 9'8" (3120 x 2950mm)

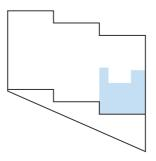
Bathroom 7'2" x 6'6" (2200 x 2000mm)

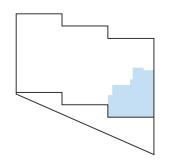
TOTAL AREA 1133.4 sq ft (105.3 sq m)

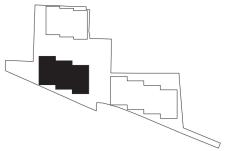
Winter Garden 1 9'2" x 5'6" (2810 x 1700mm)

Winter Garden 2 9'6" x 6'8" (2910 x 2050mm)

All windows will be inward opening. Cylinders in utility cupboard will not be present.







PLOT 215 (16)

Living/Dining/Kitchen 26'4" x 19'3" (8045 x 5875mm)

Bedroom 1 22'2" x 9'6" (6765 x 2920mm)

En suite 7'6" x 4'11" (2300 x 1500mm)

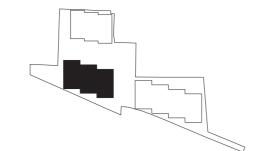
Bedroom 2 12'1" x 10'2" (3695 x 3105mm)

Bedroom 3 11'9" x 10'8" (3600 x 3275mm)

Bathroom 8'11" x 7'2" (2735 x 2200mm)

TOTAL AREA 1266.9 sq ft (117.7 sq m)

Roof Terrace 28'11" x 17'8" (8830 x 5410mm)



(N



PLOT 217 (17), 219 (18), 221 (19)

Living/Dining/Kitchen 31'1" x 18'11" (9495 x 5775mm)

Bedroom 1 16'8" x 9'6" (5090 x 2910mm)

En suite 9'0" x 4'11" (2750 x 1500mm)

Bedroom 2 11′11″ x 9′4″ (3640 x 2870mm)

Bedroom 3 16'6" x 9'0" (5050 x 2750mm)

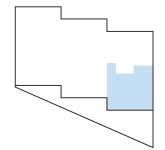
Bathroom 7'10" x 6'6" (2405 x 2000mm)

TOTAL AREA 1266.9 sq ft (117.7 sq m)

Balcony 1 9'6" x 5'8" (2910 x 1750mm)

Balcony 2 9'6" x 6'10" (2910 x 2100mm)





Specification

Kitchen

Individually designed German kitchens with soft-close doors and drawers

Colour choice of wall and base units^{*}

Matching worktops and full-height upstands

Under-cabinet lighting

Integrated recycle bins

Stainless steel single bowl sink and chrome tap to one-bedroom apartments

Stainless steel 1 ½ bowl sink and chrome tap to two and three-bedroom apartments

Fully integrated appliances including single oven, ceramic hob, microwave, extractor fan, dishwasher and fridge/freezer

Eye-Level Cooking**

Bathroom

Chrome brassware

White semi-recessed wash

hand basin WC pan with soft-close seat

Concealed cistern and dual

flushplate

White steel bath

Chrome-hinged bath screen by Merlyn Showers

White heated towel rail

Shaver socket

Porcelain floor tiles

Ceramic wall tiles

Bedrooms

USB points to bedroom 1

TV/FM connectivity to bedroom 1

En Suite

Chrome brassware White semi-recessed wash hand basin

WC pan with soft-close seat

flushplate White shower tray by Merlyn

Showers Chrome-hinged shower doors by Merlyn Showers

White heated towel rail

Shaver socket Porcelain floor tiles

Ceramic wall tiles

General

Freestanding washer/dryer to hall cupboard Underfloor heating throughout USB points to living area Video door entry Sky connectivity to living area Downlighters to hallway, kitchen, living area and bathroom(s) Superfast broadband (subject to subscription)

Communal Areas

_	12-hour concierge service
_	CCTV security system coverage
_	Lifts to all floors
	Interior-designed entrance foue

Limited car parking spaces available for selected two and three-bedroom apartments (at an additional cost) located in the underground car park







*Subject to stage of construction **Where possible

Why Barratt London?

About Barratt London

Barratt London is the market-leading residential developer in the Capital. With over 30 years' experience we've helped - literally - shape one of the world's most exciting, diverse and dynamic cities. We've crafted our portfolio five-star rating, every year to provide homes for all Londoners, from state-ofthe-art apartments and penthouses in Westminster survey. For our customers, to riverside communities in this gives peace of mind Fulham, and complex, mixed-use regeneration schemes in Hendon.



Five-star home builder

As part of Barratt Developments PLC, Barratt London is incredibly proud to have been recognised as a market leader for quality. We became the first major nationwide house builder to be awarded the maximum since 2009, in the annual Home Builders Federation Customer Satisfaction that when you buy a Barratt London home, you can be confident you are buying a high-quality home and you will receive unbeatable customer service.

Ten-year NHBC Buildmark Warranty

When you move into a new-build home, you expect everything to be pristine and in working order. With a new Barratt London home you can expect it to stay that way, with the ten-year structural NHBC Buildmark Warranty and a two-year fixtures and fittings warranty*.

On-site property management

Barratt London's on-site property management company, Barratt Residential Asset Management (BRAM), will manage and maintain our developments. This means we take care of all of the communal areas, allowing you total peace of mind when you buy a new Barratt London home.

*First two years covered by Builder Warranty & NHBC Guarantee or similar. Years three-ten covered by NHBC insurance or similar. Full exclusions and limitations can be found on the NHBC website. Available on virtually all of our developments. Your statutory rights are unaffected.

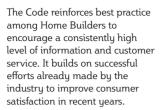
The Consumer Code

The Consumer Code for Home Builders ("the Code"), which came into effect in April 2010, applies to all Home Builders registered with the UK's main new Home Warranty Bodies; NHBC, Premier Guarantee and LABC Warranty.

The Code gives protection and rights to purchasers of new Homes. It requires all new Home Buyers to be treated fairly and ensure they are fully informed about their purchase before and after they sign the contract.

be treated fairly,

- know what levels of service to expect,
- be given reliable information about their purchase and their consumer rights before and after they move in, and
- know how to access speedy, low-cost dispute resolution arrangements to deal with complaints about breaches of the Code




The Code covers every stage of the home-buying purchase – pre-contract, exchange of contract and during occupation.

As a 5 Star Housebuilder we are committed to the Consumer Code for Home Builders. The aim of the Code is for all new For more information on the Consumer Code for Home Builders please visit







FIND YOUR PIECE OF LONDON

+44 (0)844 811 4321 HARROWSQUARE@BARRATTLONDON.COM BARRATTLONDON.COM

Computer generated images, maps and development layouts are intended for illustrative purposes and should be treated as general guidance only. The features, designs, materials and visual depictions of and in our Show Apartment photography must be treated as general illustration and guidance. Images may also include upgrades which are available at extra cost. Furniture and furnishings are not included. Fixtures, fittings and specification may be subject to change as necessary and without notice and their accuracy or completeness is not guaranteed. Nor are they intended to form part of any contract or a warranty unless specifically incorporated into the contract. Please ask your Sales Adviser for the current specification. Individual features such as windows, brick and other materials' colours may vary, as may drainage, heating and electrical layouts. Floorplans are intended to give a general indication of the proposed floor layout only. The dimensions are accurate to within + or – 50mm. Dimensions should not be used for carpet or flooring sizes, appliance spaces or items of furniture. Please ask our Sales Adviser for the treatments specified for individual flots. Specification may be subject to change as necessary and without notice. Development layouts and landscaping, specification, dimensions and computer generated images are not intended to form part of any contract or warranty unless specifications and using an excess charge. All information in this document is correct to the best of our knowledge at the time of issue June 2017. Calls to our 0844 numbers cost 7 pence per minute plus guar yuches charge.



